

FAMILY NEWS WEEKLY UPDATE



SCHOOL/STUDENT COMMUNICATION HOME/SCHOOL COMMUNICATION



MESSAGES HOME



Families should regularly visit our website on the link above.

Our Families 🕶 Contact Us

Admissions & Transitions

Term Dates Calendar

News & Letters


ParentPay

School Uniform

School Lunches

School Day

NEWSOME FAMILY UPDATE



Impact

COMMUNITY MEMO: KEY DATES FOR HALF TERM 5
28th APRIL 2025

Dear Families,

Here is a list of some key dates for this half term:

- Y11 French speaking exams Tuesday 22nd Friday 25th April
- Y10 Mock interviews Wednesday 30th April Friday 2nd May
- Y11 GCSE exams begin Thursday 1st May
- Bank Holiday (school closed) Monday 5th May
- · Y11 Revision timetable begins Wednesday 7th May
- · Y7 Parents evening Tuesday 13th May
- · New Y7 Transition evening Thursday 22nd May

Please check our website on a regular basis for all updates regarding trips, visits an events.

CALENDAR

Y7-10 YEAR END EXAMS

		Y11	MOCK						FNI
January	February				/lay		June		
1 We New Year's	1 Sa	EX	(AMS			1 S	u	1 Tu	
2 Th	2 Su					2 M	O 23	2 We	
3 Fr	3 Mo 6	3 Mo 10	3 Th	3 Sa	ı	3 Tu	1	3 Th	
4 Sa	4 Tu	4 Tu	4 Fr	4 Su	ı	4 W	le	4 Fr	
5 Su	5 We	5 We	5 Sa	5 Mc	Early May Bk. Hol.	5 TI	n	5 Sa	
6 Mo 2	6 Th	6 Th	6 Su	6 Tu		6 Fr	,	6 Su	
7 Tu	7 Fr	7 Fr	7 Mo 15	7 W		_			28
8 We	8 Sa	8 Sa	8 Tu	8 Th	\	/ 1′	1 REA	L	
9 Th	9 Su	9 Su	9 We	9 Fr		E \	(AMS		
10Fr	10Mo 7	I0Mo 11	10Th	10Sa			(Alvio		
11Sa	11Tu	I1Tu	11Fr	11Su			·		
12Su	12We	I2We	12Sa	2Mc)	12TI	n	12Sa	
13Mo 3	13Th	13Th	13Su	3Tu		13Fr		13Su	
14Tu	14Fr	l4Fr	14Mo 16	4We	Э	145	a	14Mo	29
15We	15Sa	1554	15Tu	5Th		15S	u	15Tu	
16Th	16Su	16Su	16We	6Fr		16M	O 25	16We	
17Fr	17Mo 8	17Mo 12	17Th	7Sa	ı	7Tu	1	7Th	
18Sa	18Tu	18Tu	18Fr Good Friday	8Su	ı	8W	le	8Fr	
19Su	19We	19We	19Sa	9Mc)	9TI	n	9Sa	
20Mo 4	20Th	20Th	20Su	:0Tu		:0Fr	•	20 Su	
21Tu	21Fr	21Fr	21 Mo Easter 17	:1We	Э	11S	a	?1 Mo	30
22We	22Sa	22Sa	22Tu	2Th		225	и	22Tu	
23Th	23 Su	23Su	23We	3Fr		23M	O 26	23We	
24Fr	24 Mo 9	24Mo 13	24Th	VE		24Tu	ı	24Th	
25Sa	25Tu	25Tu	25Fr A HER	₹Ē		25W	le	25Fr	
26Su	26We	26We	26Sa	E	Spring Bk. Hol.	2 <mark>:</mark> 6Ti	h	26Sa	
27Mo 5	27Th	27Th	27Su	7Tu		?7Fr	-	?7Su	
28Tu	28Fr	28Fr	28Mo 18	8W6	Э	8S	a	28Mo	31
29We		29Sa	29Tu	9Th		98	u	9Tu	
30Th		30Su	30We	0Fr		юм	O 27	0We	

31Mo

4 WEEKS UNTIL

NEXI

BREAK

GCSEs START 1st MAY

GCSE results day in 2025 is Thursday, August 21 when you collect your results

HALF-TERM EXCEPTIONAL EDUCATIONAL ORGANISATION

Facilitate your child's memory development by:

- Looking through our <u>Curriculum Plans</u> to see the bigger picture
- Going through the <u>Study</u> <u>Support Pack</u> with you
- Going through the
 Knowledge Organisers and
 testing your knowledge



WEEK 1 – WEEK STARTING 21st April 2025				
MONDAY	BANK HOLIDAY – School Closed			
TUESDAY	Y11 French Speaking exams			
WEDNESDAY	Y11 French Speaking exams Shakespeare Day			
THURSDAY Y11 French Speaking exams				
FRIDAY	Y11 French Speaking exams			

WEEK 2 – WEEK STARTING 28th April 2025				
MONDAY	Whole school seminar - Routines			
TUESDAY				
WEDNESDAY	Y10 Mock Interviews			
THURSDAY	Y10 Mock Interviews			
FRIDAY	Y10 Mock Interviews TBC			

WEEK 3 – WEEK STARTING 5th May 2025 Y11 GCSEs						
MONDAY	BANK HOLIDAY – School Closed					
TUESDAY						
WEDNESDAY	Y11 Revision Timetable starts					
THURSDAY						
FRIDAY	Y10 Innerscope trip to Canary Wharf					

WEEK 4 – WEEK STARTING 12th May Y11 GCSEs						
MONDAY	Whole School Seminar - Wellbeing					
TUESDAY	Y7 Parents Evening					
WEDNESDAY	Bronze D of E training					
THURSDAY						
FRIDAY						

WEEK 5 – WEEK STARTING 19th May Y11 GCSEs					
MONDAY	Whole School Seminar – Culture Day				
TUESDAY					
WEDNESDAY					
THURSDAY	Transition Evening 1				
FRIDAY	Culture Day – non-uniform to represent your culture				



WE OFFER A RANGE OF CLUBS FOR FUN AND LEARNING THAT STUDENTS CAN TAKE ADVANTAGE OF...

Extra-Curricular Activities: Summer Term 1 24/25 (3-4pm)

DAY	CLUB	CLUB LOCATION STAFF		P6 Wk A	P6 Wk B
MONDAY	 Athletics - Y7 – 10 Homework Club Cooking Club DOFE Algebra L3 Drop In – yr10 invite only 	1. Field- Astro 2. 608 3. 602 4. 402 5. 407	1. HRA/SMT/GEA 2. DTU 3. GCO 4. GEA/JDA 5. MAS	MFL BUISNESS	HISTORY GEOGRAPHY
TUESDAY	Wheelchair Sports – Invite only	Sports hall	1. SCU	ENGLISH	ENGLISH
WEDNESDAY	 Homework Club Girls Football Cricket Nets BSL Club Computing Club Ukulele Club Carnegie Reading Club 	1. 608 2. Astro 3. Sports hall 4. 803 5. 608 6. 402 7. Library	1. DTU 2. External/LST 3. JDA 4. DCR 5. OMO 6. EC 7. DHA	MATHS	MATHS
THURSDAY	1. GCSE Art – KS4 only 2. Homework Club 3. Music Club 4. Rounders 5. Sparx Club 6. Photography Support Yr 10 ONLY	1. 609 2. 60 3. 402 4. Field – Astro 5. 406 6. 601	1. LSN 2. NMA 3. AMC 4. SMT/HRA/GEA 5. EBU 6. AME	SCIENCE	SCIENCE
FRIDAY	1. Climbing	1. Gym	.1. LST	OPTION C	OPTION B



EXTRA CURRICULAR CLUBS

3PM-4PM





Independent learning will be set as per the timetable below for each year group to ensure it is spread out across the week. Failure to complete homework to an acceptable standard will be recorded on ClassCharts.

	Monday	Tuesday	Wednesday	Thursday	Friday
Year 7*	7NEW MFL	English	Science	Maths	7SOM MFL
Year 8*	8NEW MFL	8SOM MFL	Maths	English	Science
Year 9*	MFL	Science	English		Maths
Year 10	English Option C	Maths	MFL Option D	Science	Hums
Year 11	Maths	MFL Option D	English	Hums Option C	Science

Due to A/B Week timetables, classes in Years
 7-9 will receive Hums and VTC homework at different times each week.



HOMEWORK CALENDAR







Here is a reminder of the resources that are on offer to you whilst learning at home. Students are lucky enough to get above and beyond that of most schools and it's important these are taken advantage of for success.

KEY STAGE 3 (YEARS 7,8,9)

KNOWLEDGE ORGANISERS

This is broken down per each half term and contain content and questions to work from home on.

HOMEWORK SCHEDULE

This supports time management at home and a guide for Teachers so work issuing is not given all in one go.

KEY STAGE 4 (YEARS 10& 11)

EXAM BOARD LIST

The list on the previous page offers guidance of the vast rage of online resources such as past papers etc. This should be used as a guide.

REVISION GUIDES

ALL students have/will been given **FREE** guides which they should have at home.
There's no excuses for loss

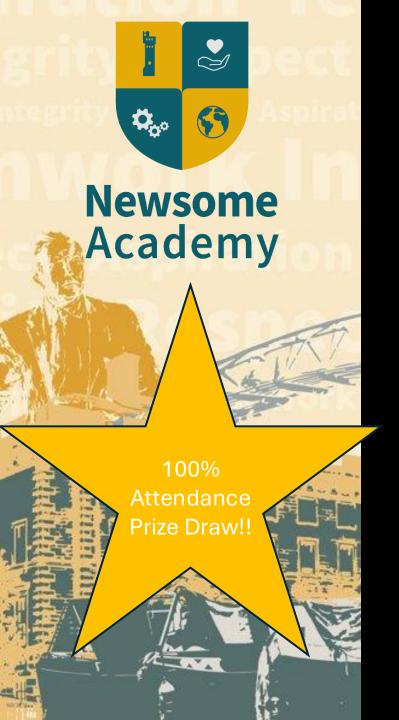
WIDER SUPPORT

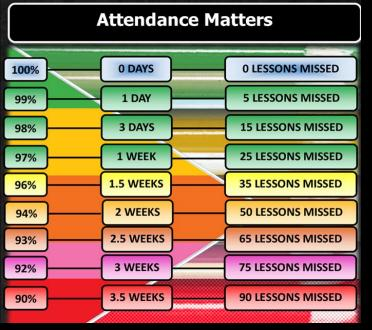
ADDITIONAL SOFTWARE LINKS I WELLBEING APPS I INDEPENDENT STUDY GUIDES



HOME LEARNING







Current Whole school to date = 93.3%

WEEKLY WINNERS!!!!

Year 7 - CRI 97%

Year 8 - EBU 96%

Year 9 - SJO 96%

Year 10- GEA & AME 95%

Year 11- BOA 95%

BEST Year group = Year 7 94.8%



THIS WEEK'S SEMINAR























Enter the classroom quietly. Not causing disruption to others.

Put vour equipment on the desk. Be ready to learn immediately.

Start the activate task. This will be ready for you as you enter the classroom..

Answer the register. Do not talk while others are answering.

Pack away when directed to by the teacher. **Prompt and** sensible.

Stand behind your chair when you've packed away. **Await further**

instructions.


Wait in silence to be dismissed. Your teacher will do this promptly if all other routines have been followed.

Move onto the corridors using the calm corridor routine. Sensible always.



Lesson Routines


Entry and exit to all lessons should follow these routines.


















Positive framing.

iraming
Using positive
language eg
'Thank you to
the 80% of
pupils who are
paying

'Hands up, tracking me.'

Signal with hands up for silence and pupils track the staff member

Active listening.

Sitting up, looking at the staff member speakin g.

Calm and purposeful.

Professional conduct – No shouting, running, slow actions.

Appropriate volume

No unnecessary shouting or raised voices

Professional vocabulary

Do not use slang terms or over familiar language Using subject specific vocabulary in

lessons
Demonstrate
aspiration
always

Speak in full sentences

Always
demonstrating y
our fantastic
oracy skills.



Language Routines


All staff are to use Academy language at all times








Mistake



Worksheets stuck in neatly. In the order that have been

GLUE



Complete all work

To the best of your

ability.

HARD WORK

Write in blue or black ink **Professional** standards.

Use a ruler to underline dates and titles and draw all lines **Showing care** with your work.

Pictures, diagrams, graphs and tables in pencil. **Allowing for** mistakes to be easily corrected.

Cross mistakes out once.

Mistakes are fine - it is how you correct them that matters.

No graffiti. You will need to get rid of it from your work in your own time.

completed in.

Neat handwriting. Always trying to present your work in the best way.

Work Pride Routines

Pride in work should be shown by all students




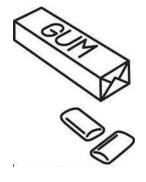












Do not talk whilst the staff member is talking Listen respectfully

Appropriate contact only Do not hold hands or drape arms over others

Sit professionally No head on desk/table or slouching

Communicate appropriately As instructed in lesson depending on learning mode

Follow instructions from ALL staff first time

Do not argue with any instruction given

No mobile phones Adhere to the green line rule. If seen/heard it's taken.

Respect the Academy environment Put litter in the bin. do not graffiti, do not damage furniture.

No chewing Gum Anytime, anywhere on site (outside & in)



Behaviour Routines

To support each other, all staff must follow the behaviour routines











Walk on the left Not going over the white line to allow for flow of traffic.







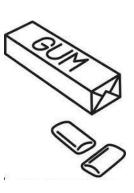
Walk purposefully/
Do not congregate
Go straight to your
destination.



No mobile phones
Adhere to the green line rule.
If seen/heard - it's taken.



No outdoor clothing
No outdoor clothing inside the building. Even if you are heading outside.



No chewing Gum
Anytime,
anywhere on site
(outside & in)



Corridor Routines

We will have a green-line to make this clear for everyone.

These will be located outside Student Services & The Canteen Entrance.

















Line up in the morning where your team leader is stood.
Straight line, tracking forward.

Sit in teams in alphabetical order.
This will mean the place you sit in will never change.

Coats, bags and scarves should be on the floor or on the back of your chair.

Mirroring professional

conduct.

Signal for silence. Raise your hand and fall silent. Actively listen.
Track the
speaker, sit up
and pay
attention.

Do not talk or engage in any inappropriate behaviour.

Imappropriate behaviour.
Important messages are delivered in these seminars and your conduct should reflect this.

Wait until your row is dismissed.
Stand up and sensibly follow your row.

Go straight to your lesson, do not congregate at the door.
In the direction you are told to by the pastoral team.



Congregation Routines

Entry and exit to all seminars will follow the congregation routines